## WHAT MAKES A GOOD READ?

CHALLENGES AND OPPORTUNITIES IN RADIOLOGY TODAY.

The MarkeTech Group surveyed over 200 radiologists in Europe and North America to gather their thoughts on the challenges in radiology and ways to improve the clinical practice. The results reveal some remarkable insights into the typical workday of a radiologist.

91%

believe **image quality** is the most important display aspect that impacts reading performance

## Key findings



**77**%

believe **efficient workflow** impacts reading sessions



**70**%

of respondents say that **display ergonomics** are very important

## 4 facts about image quality

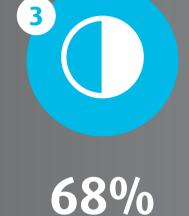


80% of radiologists be

of radiologists believe higher spatial resolution will improve the reading experience



find image uniformity important



say higher contrast enhances clinical practice



53% helieve high

believe higher
brightness and a
wider viewing angle
will change reading
performance

## How's radiologist productivity?

think increasing image volumes will affect productivity

think the growing complexity of studies is a challenge



92% want faster image loading



92% want faster image manipulations




78% want a larger screen surface



66% want color and grayscale on one screen

The more, the merrier?



of radiologists use

3 displays or more, which increases head and neck movements

**60**%

0/

use a mix of color and

grayscale displays

PACS BREAST

**63%** read both digital mammography and

84%

color PACS

In the US, this number

increases to

51%

MRI ULTRASOUND

US breast imaging

**BREAST** 

specialists read more than digital mammography, such as breast MRI and breast ultrasound

55%

**BREAST** 


Are radiologists reading comfortably?

PHYSICAL DISCOMFORT WHEN READING IMAGES


**87%** 

**OF RADIOLOGISTS** 

**EXPERIENCE** 

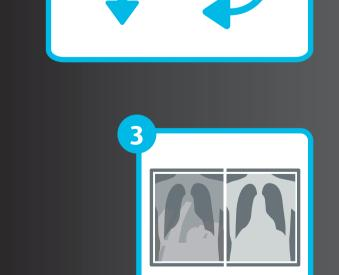






### 83%

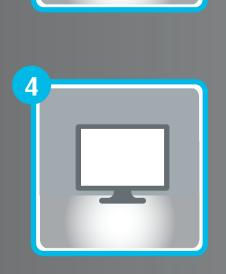
The ergonomic wish list



72%

want reduced screen glare

want an easy-to-adjust stand



**69%** want keyboard task lighting

want ambient room lighting

81%

# CHALLENGES

IN GENERAL?

Volume of image studies

53%

Growing complexity of image studies

52%

Changes in reimbursement

37%

CHALLENGES
IN BREAST
IMAGING?



New technology training & education



Detection of early phase cancers